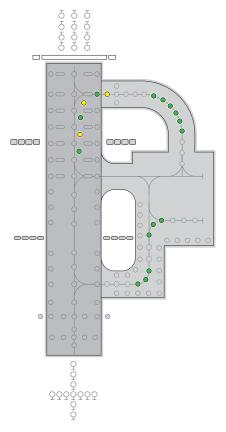


Tungsten halogen



ZA281K

8" taxiway centre line, curved sections (toed beam) high intensity lighting solutions



Applications

CAT I/II/III all weather operation airfield ground lighting (agl) systems

Compliant with Latest International Standards

- ICAO Annex 14. Vol 1
- FAA AC 150/5345-46
- ▶ IEC 61827
- **EASA**
- Stannag 3316 (NATO)

^{*} As applicable to the application, compliance with other civil aviation and military regulations confirmed on request

ZA281K 8" taxiway centre line, curved sections (toed beam), high intensity lighting solutions



Electrical Performance

Main Beam Horiz(°)	Aperture Vert(°)	Colour	Power Consumption Watts (VA) @ 6.6A
-3.5 to +35	1 to 10	GRN/GRN	48W
-3.5 to +35	1 to 10	YEL/YEL	48W
-3.5 to +35	1 to 10	GRN/YEL	48W
-3.5 to +35	1 to 10	GRN/BLK	48W
-3.5 to +35	1 to 10	YEL/BLK	48W

Fixture Operational Current Range: 2.7 to 6.7A RMS

- as measured at the input leads of the fixture.
- as measured across the primary winding of an appropriately sized isolation transformer with a total fixture and transformer secondary length not exceeding ~ 1.85m (72").

Note: Isolating transformer shall be suitably sized to accommodate specific secondary and other applicable losses.

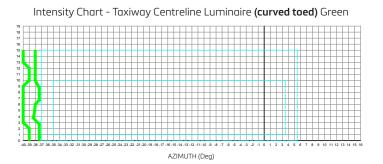
For Bi-directional twin lead option use unidirectional electrical performance for each direction.

Environmental Conditions

- ▶ Ambient Temperature -55 °C to +55°C (-67 °F to +131°F)
- ▶ Storage Temperature -55 °C to +55°C (-67 °F to +131°F)

Ingress Protection IP67

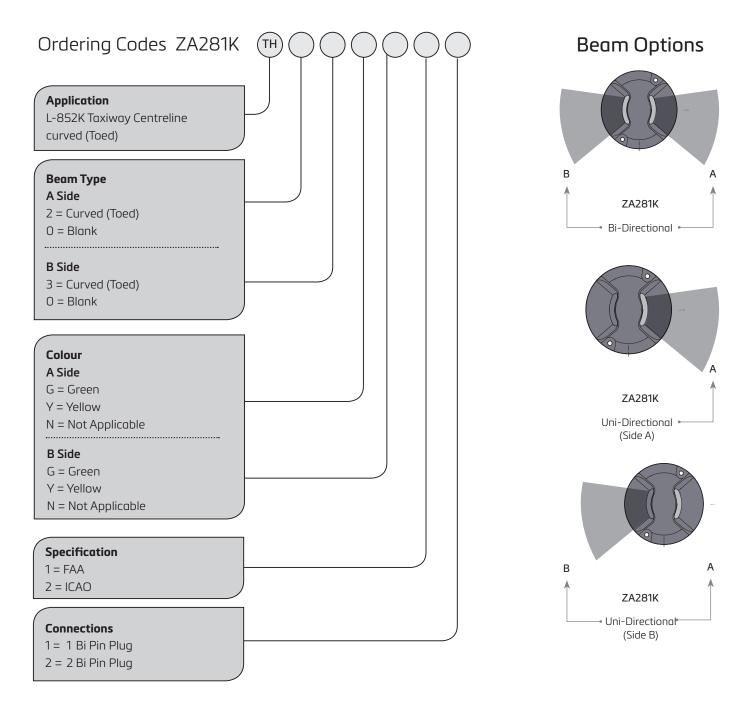
Photometry Taxiway Centre Line Curved ICAO Fig 2.14 FAA L-852K Max/Min Intensity Ratio Main rect. average intensity 100 cds Main rect. minimum intensity 50 cds 10 cds Second rect, minimum intensity **Typical Measured Values** Max/Min Intensity Ratio 116cds Main rect. average intensity Main rect. maximum intensity (A) 156 cds 52 cds Main rect, minimum intensity (B) Second rect. minimum intensity 52 cds Specification Colour Yellow Max/Min Intensity Ratio <3.0 Main rect. average intensity 100 cds 50 cds Main rect, minimum intensity Second rect. minimum intensity 10 cds **Typical Measured Values** Yellow 8.0 Max/Min Intensity Ratio 184 cds Main rect. average intensity 255 cds Main rect. maximum intensity (A) Main rect. minimum intensity (B) 85 cds Second rect. minimum intensity



Intensity Chart - Taxiway Centreline Luminaire (curved toed) Yellow AZIMUTH (Dea)

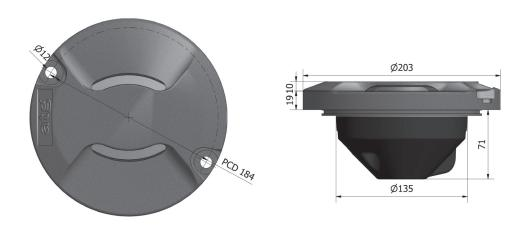
ZA281K 8" taxiway centre line, curved sections (toed beam) high intensity lighting solutions





Additional optional features are available upon request

Dimensions



Packaging

Net weight 3.0Kg ▶ Gross weight 3.51Kg (boxed) ▶ Box 230mm (L) x 230mm (W) x 146mm (H)

*Dimensions are nominal

Consultants specification and installation infomation for the Iris range is available by request. Contact enquiries@atgairports for further details.

atg airports reserve the right to change technical data and details at any point in time.



atg airports Itd

Lowton Business Park | Newton Road Lowton St. Mary's | Warrington WA3 2AP | United Kingdom

atg airports inc

7857 Drew Circle #13 Fort Myers | Florida 33967 USA

