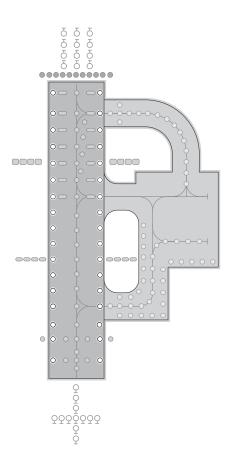


LED technology



IR909L

LED 8" omni directional runway edge low intensity lighting solutions



Applications

Low Intensity airfield ground lighting (agl) systems

Compliant with Latest International Standards

- CASA MOS Part 139
- ICAO Annex 14. Vol 1[†]
- ▶ FAA AC 150/5345-46[†]
- ▶ FAA Engineering Brief No. 67[†]
- ▶ IEC 61827[†]
- EASA[†]
- Stannag 3316 (NATO)⁺

* As applicable to the application, compliance with other civil aviation and military regulations confirmed on request

[†] Electrical/Mechanical/Environmental characteristics only

LED AGL

📞 UK: +44 (0) 1942 68 5555 | USA: 001 (239) 985-9406



Electrical Performance

Main Beam Aperture		Colour	Typical Power Consumption - Watts (VA) @ 6.6A				
Horiz(°)	Vert(°)		Per Beam Watts	Fittir Watts (VA)	ng [*] PF	Tx Prima Watts (VA)	iry** PF
0 to 359	1 to 7	WHT	7.5	18.9 (19.4)	0.975	21.8 (22.8)	0.953

Fixture Operational Current Range: 6.5 to 6.7A RMS

Notes: Isolating transformer shall be suitably sized to accommodate specific secondary and other applicable losses.

* as measured at the input leads of the fixture.

** as measured across the primary winding of an appropriately sized isolation transformer with a total fixture and transformer secondary length not exceeding - 1.85m (72"). CCR shall be suitably sized for the indicated transformer VA for the relevant isolating transformer utilitised.

Environmental Conditions

- Ambient Temperature -55 °C to +55°C (-67 °F to +131°F)
- ▶ Storage Temperature -55°C to +55°C (-67 °F to +131°F)
- ▶ Ingress Protection IP67

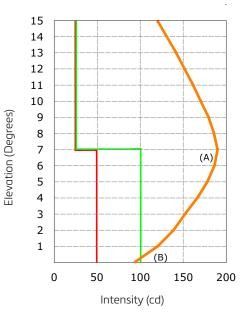
Photometry

Specification

opeenteetion							
Low Intensity Runway Edge MOS Part 139 – Para. 9.52 Fig 9.75(1)							
Colour	White						
Max/Min Intensity ratio	<3.0						
Main rect. average intensity range	100-200 cds						
Main rect. minimum intensity range	50-100 cds						
Second rect. minimum intensity	25 cds						

Typical Measured Values	
Colour	White
Max/Min Intensity ratio	2.9
Main rect. average intensity	121.3 cds
Main rect. maximum intensity (A)	183 cds
Main rect. minimum intensity (B)	62.6 cds
Second rect. minimum intensity	116.4 cds

Intensity Chart - Iris Low Intensity Runway Edge. White



IR909L - Performance @ 6.6A

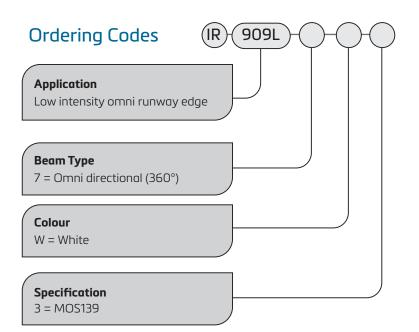
- MOS139 Runway Edge Low Intensity: Fig 9.75(1) Minimum Individual Intensity (50cds)
- MOS139 Runway Edge Low Intensity: Fig 9.75(1) Minimum Average Intensity (100cds)

📞 UK: +44 (0) 1942 68 5555 | USA: 001 (239) 985-9406

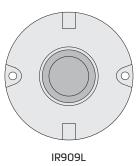
led agl IR909L

IR909L LED 8" omni directional runway edge low intensity lighting solutions





Beam Options



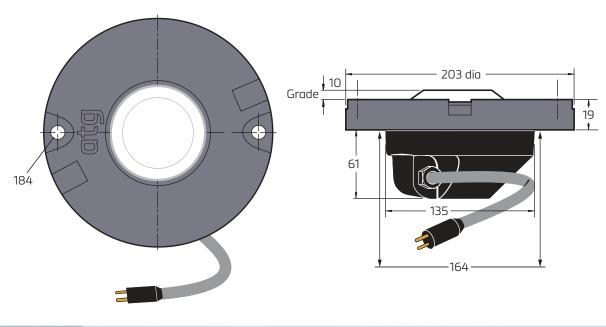




IR909L LED 8" omni directional runway edge low intensity lighting solutions



Dimensions



Packaging

Net weight 3kg Gross weight 3.5kg Box 230mm(w) x 230mm(d) x 146mm(h)

*Dimensions are nominal



Head Office: atg airports Itd Lowton Business Park | Newton Road Lowton St. Mary's | Warrington WA3 2AP | United Kingdom



atg airports reserve the right to change technical data and details at any point in time. Errors may have occured

📞 UK: +44 (0) 1942 68 5555 | USA: 001 (239) 985-9406

